Shared Design Framework for Autonomous Vehicles and Land Use Interface Going in. Moving within. Going out.

Presenter: Swee Y Ku




Agenda

- 1. Current progress of AV trials
- 2. Literature perspectives pros and cons
- 3. Singapore context in comparison to case study cities
- 4. Gaps to be plugged before commercialization
- 5. Conclusion and further research



1. Current progress of AV trials

- 1. Didi's five-hour drive
- 2. Waymo's free taxis
- 3. Toyota's e-Palette at Olympics Village
- 4. Vacuum cleaners and delivery bots
- 5. Cruise, Pony.ai, AutoX, WeRide, Zoox...
- Countries trialling AV technology:
 US, China, Australia, South Korea, Japan
 over 10 European countries... Singapore



Source: https://www.pudurobotics.com/customer/Others/Others



1. Current progress of AV trials



SUSS SINGAPORE UNIVERSITY OF SOCIAL SCIENCES

Source: <u>https://youtu.be/wqfqquWucb8</u>

2. Literature perspectives - negatives

Downsides	Areas	Reasoning		
Economic	Government budgets	Convenience may reduce the usage of mass public transport (e.g., trains, buses). Reduction in revenue from parking and traffic fines.		
	Millions of jobs lost	Reduced need for drivers (trucks, taxis, buses), traffic police officers etc. Can be retrained in AV-related vocations.		
	Financial losses	City governments and building owners investing in AV infrastructu and technologies risk rapid tech obsolescence and system failures.		
Environmental	More congestion	Greater accessibility will lead to increased demand for car trips.		
	Redundant carparks	Reduced car park demand, many will be costly to repurpose.		
Security	Hackers and bad actors	System controls could be hacked, bring entire transport system to standstill.		
	Privacy and surveillance	Monitoring of individuals' locations. Malicious intent by individuals or groups/organisations.		



2. Literature perspectives - positives

Benefits	Areas	Reasoning			
Economic	Lower operating costs and reduced total cost of ownership	 Save on salaries of truck drivers, overtime and nightshift workers. Passenger commute time can be used for productive work. Reduced parking costs. Reduction in driver-influenced accidents, lower insurance fees, maintenance expenses. Shared ownership can reduce idle time. 			
	Create more high-skilled jobs	AV fleet management, operations, repairs and upgrades.			
Environmental	Less emissions from cars and trucks	Reduced fuel consumption, assuming 100% EV fleet.			
	Less congestion	Reduced car population, ride and car sharing convenience. AV fleet route optimization can balance traffic flow.			
Social	Accessible to more people	 Increase accessibility for low-income households. Improve travel for elderly, young, those with mobility issues. 			



3. Singapore context in comparison to case study cities

- 728 km², 5.45 million population, >12,000 carparks, roughly 1.4 million parking lots across public and private housing, open air and curb-side carparks, retail malls, offices, industrial buildings (Lin, 2021)
- ~8,300 people per km², one of the highest population densities in the world, mostly living in high-rise buildings
- AV road trials since 2014 (Kelleher, 2017), Centre of Excellence for Testing & Research of Autonomous Vehicles (CETRAN) opened 2017, 1.8 hectares AV test circuit
- Land transport Authority (LTA) acknowledges potential AV benefits. Published roadmap for AV deployment (no target dates)
- 2030 Agenda for Sustainable Development, Sustainable Development Goals (SDGs) and Green Plan 2030 to reduce carbon emissions:
 - ✓ "Car-lite" precincts in 10 towns around Singapore
 - ✓ Encourage EV use by introduction of 60,000 charging stations
 - $\checkmark\,$ Aim to make all towns EV-ready by 2030





2020 Autonomous Vehicles Readiness Index

Assessing the preparedness of 30 countries and jurisdictions in the race for autonomous vehicles

KPMG International

home.kpmg/avri



© 2020 KPMG International Cooperative CKPMG International 2 KPMG International provides no client services and is a Swiss entity with which the independent member firms of the KPMG network are efficiency



Singapore's top rating on policy and legislation reflects the

In January 2019, the city-state's government published its

TR68 draft national standards for such vehicles as well as a

voluntary Al governance framework, with the latter updated

in January 2020 with real use-cases and consideration of

AV test sites in most countries and jurisdictions are either

October 2019 Singapore expanded its testing area to cover all

public roads in western Singapore, around 1,000 kilometers

(620 miles) making up one-tenth of the city state's total.27

It also started retraining 100 bus drivers as AV bus safety

operators, as part of its target to serve three new towns

with driverless buses from 2022. March 2019 saw Volvo

areas. Such work is supported by Singapore's excellent

Singapore's February 2020 budget included S\$6 million

(US\$4.3 million) to support AV test-beds. With the aim of phasing out all internal combustion engine vehicles by 2040,

1,600 to 28,000 by 2030. An EV early adoption incentive

scheme running until December 2023 cuts the purchase

cost of such vehicles by an average of 11 percent.28 While

it pledged to expand the number of EV charging points from

Economic Forum's Global competiveness report.

launch a 12-metre AV electric bus with Singapore's Nanyang

Technological University, which could be used to serve these

road infrastructure, rated the best in the world in the World

closed or tend to occupy relatively small areas, but in

how AI must generate consistent results.26

further efforts it has taken to encourage the use of AVs.

5 Technology Policy and Infrastructur Consume acceptance and Innovation

Quality of roads top five



Source: World Economic Forum, Global competiveness report (2019)

AV adoption and development will be significantly focused on freight movement and public transport in the first instance, rather than for personal transport. "

Satya Ramamurthy Partner, Head of Infrastructure, Government and Healthcare KPMG in Singapore and Indonesia



the budget has cut annual road taxes for EVs, it also started

phasing in a usage tax of S\$700 (US\$500) a year for fully-

to compensate for the loss of fuel excise duties.29 "I think

Singapore is ahead of the curve in thinking through the

budget consequences of EVs," says Satya Ramamurthy,

March 2020 saw South Korean vehicle maker Hyundai

announce a global innovation center that will open in

Singapore in 2022, while Chinese vehicle electronics

company Desay has set up its first overseas research and

Ramamurthy says that the country's market size makes

it difficult to attract vehicle manufacturing, but it has

major strengths including people's acceptance of new

technologies, recognized by its leadership of the consumer

acceptance pillar. AVs are also expected to be integrated

into Singapore's land transport master plan for becoming a

'45-minute city' with 90 percent of journeys completed in

this time by 2040.30 Private AV ownership is not the priority:

"That is consistent with the 'car-lite' policy of Singapore. AV

adoption and development will be significantly focused on

freight movement and public transport in the first instance,

KPMG in Singapore and Indonesia.

EV vehicles in Singapore.

rather than for personal transport."

electric vehicles, in advance of a distance-based usage tax

	Ra		
Country or jurisdiction	2020	2019	2020 score
Singapore	1	2	25.45
The Netherlands	2	1	25.22
Norway	3	3	24.25
United States	4	4	23.99
Finland	5	6	23.58
Sweden	6	5	23.17
South Korea	7	13	22.71
United Arab Emirates	8	9	22.23
United Kingdom	9	7	21.36
Denmark	10	n/a	21.21
Japan	11	10	20.88
Canada	12	12	20.68
Taiwan	13	n/a	19.97
Germany	14	8	19.88
Australia	15	15	19.70
Israel	16	14	19.40
New Zealand	17	11	19.19
Austria	18	16	19.16
France	19	17	18.59
China	20	20	16.42
Belgium	21	n/a	16.23
Spain	22	18	16.15
Czech Republic	23	19	13.99
Italy	24	n/a	12.70
Hungary	25	21	11.66
Russia	26	22	11.45
Chile	27	n/a	11.28
Mexico	28	23	7.42
India	29	24	6.95
Brazil	30	25	5.49

3. Singapore context in comparison to case study cities

Case Study	Economic	Social	Technology	Legal	Stakeholders	Built Environment
Seattle	\checkmark	\checkmark	\checkmark	\checkmark	\checkmark	Х
Zug	\checkmark	Х	\checkmark	\checkmark	Х	Х
Adelaide	\checkmark	\checkmark	\checkmark	\checkmark	\checkmark	\checkmark
Singapore	X	X	\checkmark	Х	\checkmark	X

References:

Seattle: Driverless Seattle: How Cities Can Prepare For Automated Vehicles | Key Findings and Recommendations | Tech Policy Lab. (2017). https://techpolicylab.uw.edu/news/driverless-seattle/

Zug: Bösch, P. M., Ciari, F., & Axhausen, K. W. (2018). Transport Policy Optimization with Autonomous Vehicles. Transportation Research Record: Journal of the Transportation Research Board, 2672(8), 698–707. <u>https://doi.org/10.1177/0361198118791391</u>

Adelaide: Kellett, J., Barreto, R., Hengel, A. V. D., & Vogiatzis, N. (2019). How Might Autonomous Vehicles Impact the City? The Case of Commuting to Central Adelaide. Urban Policy and Research, 37(4), 442–457. <u>https://doi.org/10.1080/08111146.2019.1674646</u>



AVs Navigating Residential Multi-Storey Car Park (MSCP) The challenge of the AV – Built Environment Interface



Navigating Residential MSCP






A typical multi-storey car park in a public housing estate

Entrance to a Hotel's PUDO, MSCP and Loading Bay The challenge of the


AV – Built Environment Interface

* PUDO = Pick Up Drop Off





SUSS SINGAPORE UNIVERSITY OF SOCIAL SCIENCES Single address: 366 Orchard Road Double entrance, multiple pathways to PUDO and Loading Bay



SUSS SINGAPORE UNIVERSITY OF SOCIAL SCIENCES Single address: 366 Orchard Road Double entrance, multiple pathways to PUDO and Loading Bay


Office Tower PUDO and Loading Bay in the basement

The challenge of the AV – Built Environment Interface

* PUDO = Pick Up Drop Off



Navigating Office PUDO and Loading Bay



Loading Bay

Passenger PUDO




AVs Navigating Industrial Multi-Storey Car Park (MSCP) The challenge of the

AV – Built Environment Interface



AVs Navigating Industrial Multi-Storey Car Park (MSCP) The challenge of the Autonomous Vehicle – Land Use Interface



SUSS SINGAPORE UNIVERSITY OF SOCIAL SCIENCES

Source: https://youtu.be/fGErc--l1aY

- Studies on AVs mainly <u>technology-focused</u>
- Social science investigations have focused on positives and negatives of AV integration, commuter perception and effects on traffic volume, car ownership

Literature analysis reveals a lack of discussion on the interface between <u>AVs and</u> <u>the built environment</u>, such as:

- Assessing the current built environment for AV compatibility/readiness
- Developing a design framework for adaptation of current buildings and development of new buildings to ensure AV compatibility and avoid obsolescence

The development of a framework is crucial to ensuring smooth AV adoption via efficient integration in high density urban settings like Singapore



- 1. Laws and statutes Singapore's statutes for AV trials
- Land use master plan planning for future carpark redundancy, extended PUDO* points and loading/unloading bays, urban sprawl
- 3. Economics municipal revenues, COEs, ERPs, public transport subsidies
- 4. Jobs traffic police, insurance agents, ticketing aunties/uncles, taxi/bus drivers, truck drivers, maintenance workers
- 5. "AV Built Environment Interface"

* PUDO = Pick Up Drop Off



Proposal for a shared design framework

Within/Around Building **Entering Building Exiting Building** Pick-up Drop-off Loading Bay AV manufacturers Building owners **Building owners** AV manufacturers Architects/Designers Recognizing the building AV Manufacturers Ensure maintenance of Investing in required Recognizing markings, turns, Possible reconfiguration of carpark Recognizing markings, turns, blind Way-finding into the building technology and sign-postings markings/signs and signblind spots and other features lavout spots and other features Interacting with the parking postings are clear Ensure regular maintenance Increased safety protocols in Redesign drop-off points/loading bays Increased safety protocols in tight systems of markings/signs tight areas Planning consideration for charging Navigation tool providers areas Gauging the traffic and Way-finding of AVs to exit the stations and wireless communications Guiding AV the best possible Identify pick-up drop-off points checking available lots Navigation tool providers building perimeter safely Reduce number of blind/sharp and loading bay to guide AV to exit of the building for the Ensuring that entrances, corners where possible most optimal route to the next precise locations drop-off points, loading bays Identify markings for lots and destination of buildings are marked Building owners optimize parking based on parking Guide AVs to leave the street Invest in backup power and space, neighbouring cars, available and into the building communications infrastructure, space for turning premises upgrading works Secondary stakeholders:

Owners of driven vehicles and other road users such as motorcyclists, cyclists and pedestrians. Urban planners. Policymakers and legislators. Facility managers. Sensor-equipment manufacturers.

SINGAPORE UNIVERSITY **OF SOCIAL SCIENCES**

SUSS

- Stakeholders:
 - 1. Landlords/Investors
 - 2. Facility Managers
 - 3. Asset Managers
 - 4. Tenants
 - 5. Visitors
 - 6. Delivery/Transport Companies
- For Landlords:
 - 1. upgrade buildings to ensure their properties can integrate with AV technology and anticipate future building regulations
 - 2. make provisions for carpark space to be adaptively reused in future



5. Conclusion and further research

- 1. Create framework to assess existing buildings
- 2. Create guidelines for design of new buildings
- 3. Case studies of geofenced sites: single buildings, hospitals, universities, airports
- 4. Case studies of building typologies: high rise warehouses, shopping centers, office blocks, mixed developments
- 5. Setting Vehicle-to-Infrastructure communications standards



Collaborate with us!

We welcome collaboration partners:

- 1. To create the assessment checklists, guidelines, scorecards
- 2. Participate in the research and expert interviews
- 3. Co-development of intellectual property
- 4. Project sponsorship grants





Source: www.suss.edu.sg/giving/sustainable-built-environment-fund

Thank you!

Researcher:

Ku Swee Yong

HP: +65 9615 3543 . Email: syku001@suss.edu.sg

https://www.linkedin.com/in/swee-yong-ku-ipa/

Supervisor:

Sheila Maria Arcuino Conejos, PhD, RAIA, FMP

Senior Lecturer and Head, Master of Built Environment, Graduate Diploma in Facilities Management, BSc in Facilities and Events Management and BSc in Facilities Management Programmes - School of Science and Technology

https://www.suss.edu.sg/about-suss/faculty-and-staff/detail/sheila-maria

